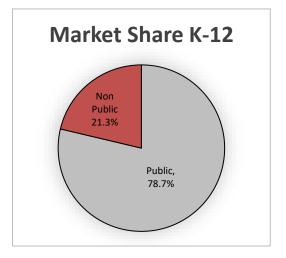
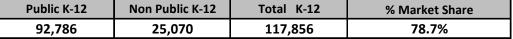
JEFFERSON COUNTY PUBLIC SCHOOLS MARKET SHARE MIDDLE SCHOOLS 2021-2022

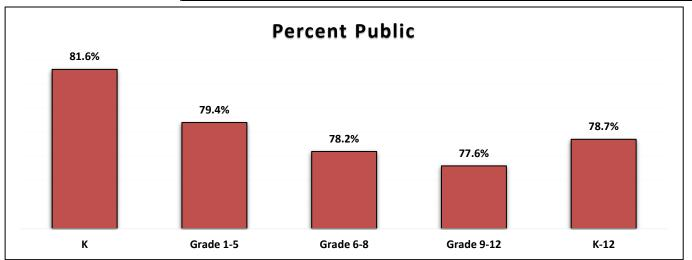
Resides School	Public 6-8	Non Public 6-8	Total	% Market Share
Carrithers Middle School	948	379	1327	71.4%
Conway Middle School	1139	161	1300	87.6%
Crosby Middle School	1693	845	2538	66.7%
Farnsley Middle	705	53	758	93.0%
Olmsted Academy North	789	70	859	91.9%
Olmsted Academy South	1375	146	1521	90.4%
Highland Middle School	949	483	1432	66.3%
Kammerer Middle	1363	846	2209	61.7%
Knight Middle School	693	99	792	87.5%
Lassiter Middle School	960	47	1007	95.3%
Moore Traditional School	1533	232	1765	86.9%
Meyzeek Middle School	631	94	725	87.0%
Newburg Middle School	1367	327	1694	80.7%
Noe Middle	486	10	496	98.0%
Ramsey Middle School	1368	378	1746	78.4%
Stuart Middle (includes Frost)	2240	389	2629	85.2%
Thomas Jefferson Middle	1547	654	2201	70.3%
Western Middle School	143	2	145	98.6%
Westport Middle School	1810	835	2645	68.4%
MIDDLE SCHOOL TOTALS	21739	6050	27789	78.2%





^{*}Note: ECE students included in counts and percents.





	Percent Public						
	K	Grade 1-5	Grade 6-8	Grade 9-12	K-12		
District*	81.6%	79.4%	78.2%	77.6%	78.7%		